


Γνωσιακή βάση > Plesk > Άλλες > How can I change the PHP version in Plesk?

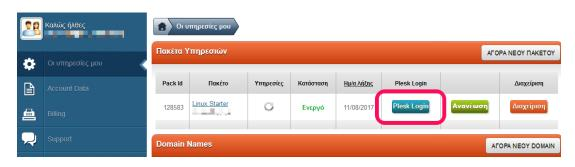
How can I change the PHP version in Plesk?

- 2021-08-09 - Άλλες

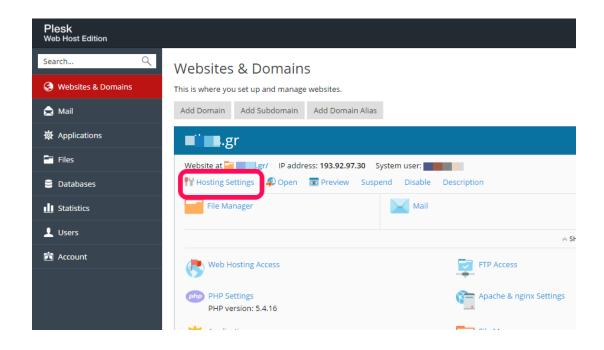
If you wish to change the PHP version, take the following steps:

1. Log into <u>myTophost Panel</u> and click on **Plesk Login** to connect to the plesk of the plan that you are interested in.





2. In the tab Websites & Domains, click on Hosting Settings.



3. From the drop down menu, in the field **PHP Support**, select the PHP version that you want, click on **Apply** and **OK**.

